**European Journal of Medicinal Plants** 



19(1): 1-7, 2017; Article no.EJMP.33239 ISSN: 2231-0894, NLM ID: 101583475

# Exposition of Role of Diurnal and Seasonal Variation on Latex of *Calotropis procera* Ait. and *Calotropis gigantea* L.R.BR.

Anagha Ranade<sup>1\*</sup>, Rabinarayan Acharya<sup>2</sup>, Vinay Shukla<sup>3</sup> and Sudipta Roy<sup>2</sup>

<sup>1</sup>Regional Ayurved Institute for Fundamental Research, CCRAS, Pune, India. <sup>2</sup>Department of Dravyaguna, IPGT and RA, Gujarat Ayurved University, Jamnagar, India. <sup>3</sup>Pharmaceutical Laboratory, IPGT and RA, Gujarat Ayurved University, Jamnagar, India.

# Authors' contributions

This work was carried out in collaboration between all authors. Authors AR and RA conceptualized, designed the study and executed it. They also contributed in drafting of the article. Author VS performed the analyses of the study. All authors contributed in logical interpretation. They further read and approved the final manuscript.

# Article Information

DOI: 10.9734/EJMP/2017/33239 <u>Editor(s)</u>: (1) Shanfa Lu, Institute of Medicinal Plant Development, Chinese Academy of Medical Sciences & Peking Union Medical College, China. (2) Patrizia Diana, Department of Molecular and Biomolecular Sciences and Technologies,University of Palermo, Palermo, taly. (3) Marcello Iriti, Professor of Plant Biology and Pathology, Department of Agricultural and Environmental Sciences, Milan State University, Italy <u>Reviewers:</u> (1) R. Dhivya, Nirmala College for Women, Tamil Nadu, India. (2) Peter Oluwayinka Akindele, Federal University of Technology, Akure, Nigeria. Complete Peer review History: <u>http://www.sciencedomain.org/review-history/19197</u>

Original Research Article

Received 5<sup>th</sup> April 2017 Accepted 20<sup>th</sup> May 2017 Published 25<sup>th</sup> May 2017

# ABSTRACT

**Background:** Time (Kala) of collection is an important criterion responsible for the quality of crude drugs of herbal origin. According to their parts used, the guidelines for rutuwise (seasonal) collection of crude plant drugs has been well documented in various treatise of Ayurveda. Among various parts used of medicinal plants, Kshira (latex) of Arka and Shwetarka finds a wide usage in various pharmaceutical processes and formulations in classical literature. The latex has been quoted to be procured in Sharada rutu (September- October) but the scientific reason behind this still remains unexplored.

**Materials and Methods:** The fresh crude latex of both *C. gigantean* (CG) and *C. procera* (CP) were collected in clean glass vials regularly in all the six rutu i.e Vasanta (March-April), Grishma (May-June), Varsha (July- August), Sharada (September- October), Hemanta (November-December) and Shishira (January- February). The collection was done for 4 days in each rutu and

3 times in a day i.e. before sunrise (BS), 3 hrs. after sunrise (3AS) and 6 hrs. after sunrise (6AS) from three different tender and fresh parts of the plant i.e. twig, petiole and peduncle. The observations regarding volume, girth of plant parts, pH, viscosity, specific gravity along with preliminary phytochemical analysis of latex was carried out in samples of crude latex collected in six seasons.

**Results:** Grishma rutu was very well differentiated from other rutus in terms of volume and girth. Also, a peculiar presence of alkaloids and proteins was observed in Sharada rutu in both the species supports the classical collection protocol in Agneya period.

Keywords: Calotropis gigantea; Calotropis procera; seasonal variation; rutu; time.

# 1. INTRODUCTION

Among the Indian system of medicines, Ayurveda takes a leading role and advocates to use drugs of herbal, mineral and metallic origin. Among them, drugs of herbal origin contribute a lion's share i.e. more than 90% [1].

For obtaining good quality crude drugs of herbal origin, Ayurveda recommends many factors to consider before their selection like Desha (habitat), Kala (time), Guna (properties) and Bhajana sampata (apt storage area) [2]. Among these, Kala (time) plays a major role. Various authoritative texts have focussed this necessity and have recommended a protocol namely 'Dravya sangraha Kala' wherein the collection of crude plant drug has been classified according to the parts used and rutu (season) [3,4]. The quantitative qualitative. changes in phytoconstituents and therapeutic efficacy of various plants owing to seasonal, diurnal and lunar influence has been documented [5]. Among the various plants used as an ingredient of various formulations and purification techniques of Loha in Rasashastra [6], kshira (latex) of Arka (Calotropis procera Ait.) and Shwetarka (Calotropis gigantea L. RBr) has occupied an important place. Clinicians are of a view that the volume of latex differs before and after sunrise. In classical texts, the period for latex collection has been quoted to be carried out in Sharada rutu [7]. Recent scientific studies shows that the pharmacological properties, action of the plant parts differs when collected during different time of a day and season [8]. No scientific study regarding seasonal variation in latex has been reported. Taking this into consideration, the present study was designed to carry out the physicochemical, preliminary qualitative analysis of crude latex obtained from different parts of Arka and Shwetarka during six seasons during different time period of a day.

# 2. MATERIALS AND METHODS

# 2.1 Identification and Authentication

The two species namely *Calotropis procera* Ait. and *Calotropis gigantea* L. were procured from surrounding areas of Gujarat Ayurved university and authenticated by expert of pharmacognosy laboratory of Gujarat Ayurved University, Jamnagar and herbarium of each sample has been deposited to institute's pharmacognosy museum of *Calotropis gigantea* Linn. (Phm/6147) and purple variety of *Calotropis procera* Ait. (Phm/6149) for future reference.

# 2.2 Physicochemical Analysis

# 2.2.1 Procedure for collection

The fresh crude latex of both C. gigantea (CG) and C. procera (CP) were collected in clean glass vials regularly in all the six rutu i.e Vasanta (March-April), Grishma (May-June), Varsha (July- August), Sharada (September- October), Hemanta (November- December) and Shishira (January- February). The collection was done for 4 days in each rutu and 3 times in a day i.e. before sunrise (BS), 3 hrs. after sunrise (3AS) and 6 hrs. after sunrise (6AS) from three different tender and fresh parts of the plant i.e. twig, petiole and peduncle. The observations were recorded in terms of volume and girth of each part, every time during collection in a specially designed research proforma. The latex was collected in graduated and labelled clean plastic screw capped vials for measuring the volume. The girth of plant parts was also assessed using a digital vernier calliper and recorded. The crude latex of both the species were evaluated for the following parameters following the procedures recommended by Ayurvedic pharmacopoeia of India (API).

- 1. pH [9]
- 2. Specific gravity [10]
- 3. Relative Viscosity [11]

#### 2.2.2 Preliminary phytochemical analysis

The freshly collected latex of both the species were subjected individually to centrifugation at 15000 rpm for 30 min in the centrifuge SIGMA 3-30K with relative centrifugal force (RCF) 22891 at 24°C in all rutu in the morning time. The rubbery residue amounted to approx. 10-12 ml after centrifugation of 80 ml crude latex of each sample. The supernatant layer was decanted and the samples (70 ml) were further used on the same day for preliminary phytochemical analysis.

The two samples were then subjected to various qualitative tests [12,13,14] regularly in each season to assess the presence of alkaloids (using Mayer's reagent, Wagner's reagent and Dragendorff reagent), tannins (Using FeCl<sub>3</sub>), flavonoids (Vanillin HCl), steroid & terpenoids (Salkowski reaction), cardiac glycosides (Legal's test), carbohydrates (Molisch test, Fehling's test) and proteins (Biuret test) following standard parameters. The chemicals used were of

analytical purchased from Merck chemicals Pvt. Ltd., Mumbai.

## 3. RESULTS AND DISCUSSION

The observations were recorded in terms of volume and girth of each part, every time during collection. The seasonal similarity and diversity was assessed by applying Principal Component Analysis (PCA) using Unscrambler software 9.7 version. PCA finds a few orthogonal linear combinations of the original variables with the largest variances; these linear combinations are the PCs that would be retained for subsequent analyses.

PCA is the most widely used multivariate analysis technique for (unsupervised dimension reduction wherein all variables equally treated without specifying a response) transforming the original measurement variables into new variables called principal components (PCs) [15].

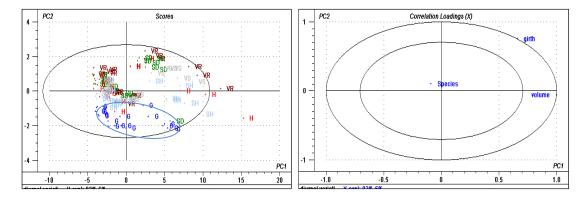


Fig. 1. PCA of seasonal variation in CG and CP latex (H-hemant, G-Grishma, VR-Varsha, VS-Vasant, SH- Shishira, SD- Sharad)

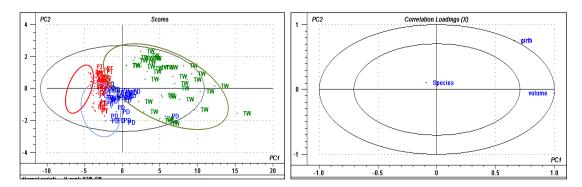


Fig. 2. PCA of partwise variation in six seasons in CG and CP latex (TW-twig, PD-peduncle, PT-petiole)

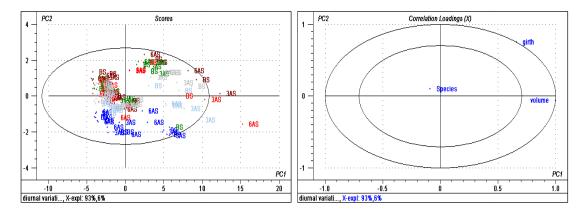


Fig. 3. PCA of Diurnal variation in CG and CP latex (BS-before sunrise, 3AS- 3 hrs. After sunrise, 6AS- 6 hrs. After sunrise)

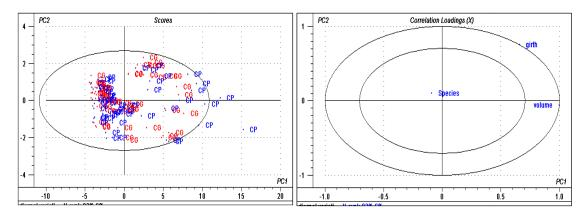


Fig. 4. PCA of species wise variation in CG and CP latex

# 3.1 Seasonal Variation

By applying PCA, It was observed that in case of seasonal variation, samples collected during Grishma (May and July) are well differentiated from other rutu both in terms of volume and girth. The outliers included samples from Hemanta rutu and Varsha rutu as the volumes obtained were highest in these two rutu at a particular period of time.

# 3.2 Partwise Variation

In case of parts of collection of latex, the latex collected from twig is seen to be clearly differentiated from other parts i.e pedicel and peduncle. Highest volume was observed in Varsha rutu and Hemanta rutu in twig as outlier. Thus, the twigs had greater girth and hence greater volume possibly due to increased area of laticiferous cells.

## 3.3 Diurnal and Specieswise Variation

In case of diurnal readings, all are near to similar and hence not differentiated neatly with respect to volume and girth. Thus, the diurnal variation did not affect the volume of the latex in both the species. The present study does not confirm the traditional belief that the volume of latex is obtained more before sunrise.

As regards the two different species of *Calotropis* selected for present study is concerned, it is observed that all the species readings are near to similar and hence not differentiated neatly with respect to volume and girth. Thus, it can be reported that there is no major difference in volume in six different seasons in the two botanical sources of Arka.

In case of pH, specific gravity and viscosity observed in the six seasons, A gradual decrease in pH was observed in both the species of Arka starting from Vasanta rutu to Shishira rutu from 5.24 to 4.24 (Tables 1-2) The pH being acidic confirms the Agneya guna of the plant and if thought in between the lines, the synonyms also depict the Sun God i.e Agni mahabhuta [16]. The specific gravity was highest in *C. gigantea* during

Vasanta rutu whereas it is highest in *C. procera* during Shishira rutu (Table 3). The mean viscosity was highest for *C. gigantea* in Varsha rutu whereas it is highest for *C. procera* in Shishira rutu (Tables 4-5).

# Table 1. The average pH of CG and CP latex collected in Vasanta, Grishma and Varsha

CG									
Ŗutu	Vasant	asanta		Grishn	na	Varsha			
Time	BS	3AS	6AS	BS	3AS	6AS	BS	3AS	6AS
Mean pH <b>CP</b>	5.42	5.35	5.25	5.32	5.22	5.06	5.37	5.29	5.27
Mean pH	5.48	5.51	5.53	5.45	5.43	5.23	5.37	5.44	5.39

CG									
Rutu	Sharada				Heman	ta	Shishira		
Time	BS	3AS	6AS	BS	3AS	6AS	BS	3AS	6AS
Mean pH <b>CP</b>	5.03	5.07	4.90	4.50	4.50	4.45	4.45	4.51	4.42
Mean pH	5.24	5.13	5.11	4.64	4.73	4.64	4.57	4.64	4.60

Rutu	Sp. Gr of CG	Sp. gr. of CP			
Vasanta	1.044	1.047			
Grishma	1.034	1.052			
Varsha	1.043	1.051			
Sharada	1.040	1.048			
Hemanta	1.043	1.045			
Shishira	1.043	1.057			

Table 3. The mean specific gravity of CG and CP collected during six rutu

# Table 4. The mean viscosity of CG in all six rutu

D1	T1	Т0	Viscosity (D1T1/T0)
1.044	121.75	40	3.177
1.034	109	38.5	2.927
1.043	146.25	45	3.389
1.040	118.5	38.5	3.201
1.043	40	15.25	2.735
1.043	97.75	38.5	2.648
	1.044 1.034 1.043 1.040 1.043	1.044 121.75   1.034 109   1.043 146.25   1.040 118.5   1.043 40	1.044 121.75 40   1.034 109 38.5   1.043 146.25 45   1.040 118.5 38.5   1.043 40 15.25

#### Table 5. The mean viscosity of CP in all six rutu

D1	T1	Т0	Viscosity (D1T1/T0)
1.047	106	40	2.774
1.052	87.75	38.5	2.397
1.051	87	45	2.031
1.048	115.5	38.5	3.144
1.045	39.25	15.25	2.689
1.057	123	38.5	3.376
	1.047 1.052 1.051 1.048 1.045	1.047 106   1.052 87.75   1.051 87   1.048 115.5   1.045 39.25	1.047106401.05287.7538.51.05187451.048115.538.51.04539.2515.25

Sr.	Test	Vasanta		Grishma		Varsha		Sharada		Hemanta		Shishira	
no		CG	СР	CG	СР	CG	СР	CG	СР	CG	СР	CG	СР
1.	Alkaloids	-	-	+	+	+	-	+	-	+	-	-	-
2.	Tannins	-	-	+	+	-	+	+	+	+	+	-	-
3.	Carbohydrates	+	+	+	+	+	+	+	+	+	+	+	+
4.	Reducing	-	-	-	-	-	-	+	-	-	+	-	-
	sugars												
5.	Steroids	+	+	+	+	+	+	+	+	+	+	+	+
6.	Proteins	-	-	-	-	-	-	+	+	-	-	+	+
7.	Amino acids	-	-	-	-	-	-	-	-	-	-	-	-
8.	Cardiac	-	-	-	-	-	-	-	-	+	+	-	-
	glycosides												
9.	Flavonoids	+	+	+	+	+	+	+	+	+	+	+	+
10.	Fats and oils	+	+	+	+	+	+	+	+	+	+	+	+

Table 6. Preliminary phytochemical analysis of CG latex and CP latex

\*+: presence; -: absence

#### 3.4 Preliminary Phytochemical Analysis

Data pertaining to the observed result of preliminary phytochemical analysis is tabulated in table above:

- i. Preliminary phytochemical analysis of centrifuged and decanted latex samples of *C. gigantea* and *C. procera* revealed the presence of carbohydrates, steroids, flavonoids and fixed oils in all the six rutu.
- ii. Tannins were present in Grishma rutu and Hemanta rutu in both the samples. Test for alkaloid was positive in *C. gigantea* while that for tannins was positive in *C. procera* in Varsha rutu.
- Alkaloids were present in *C. gigantea* in Sharada rutu whereas in both species in Sharada rutu. Also, test for reducing sugar was positive in *C. gigantea* in Sharada.
- iv. Proteins were present in both the species of Arka in Sharada and Shishira rutu. Test for cardiac glycosides was positive in both the species in Hemanta rutu.

Thus, a wide seasonal variation in presence of cardiac glycosides, alkaloids and tannins was seen in both the species. The utility of the latex can be sought according to the predominance of phytochemicals in that particular rutu. The classical collection period for kshira (latex) has been quoted to be in Sharada rutu. The preliminary findings for predominance of proteins, alkaloids, reducing sugars along with carbohydrates, steroids, flavonoids and fixed oils in the latex of the two species in Sharada rutu proves the point.

## 4. CONCLUSION

The overall findings support the concept of Kala (influence of time) on quality of crude latex of Arka. Time i.e diurnal and seasonal variation certainly alter the properties of Arka kshira. Thus, once the active phytochemical is ascertained and its higher concentration is adjudged, the collection at an appointed point of year can assure the best quality of the crude latex and ultimately good quality formulations.

#### CONSENT

It is not applicable.

# ETHICAL APPROVAL

It is not applicable.

#### **COMPETING INTERESTS**

Authors have declared that no competing interests exist.

#### REFERENCES

- Acharya RN, Ranade AV. Fostering the concept of Kala-The Relevance of time factor in augmenting crude drug quality. In: Dhiman KS, Padhi MM, Mangal AK, Srikanth N, Editors. Recent trends in Good agricultural and Collection practices for medicinal plants. First edition. New Delhi: CCRAS. Ministry of Ayush. 2015;323-344.
- 2. Acharya JT, Éditor. *Charaka Samhita*. Commentary of Chakrapani. *Kalpasthana*.

1/7, 1<sup>st</sup> Ed., Chaukhambha Prakashana, Varanasi, Reprint. 2011;652.

- Acharya JT. Editor. Sushruta Samhita with commentary of Dalhana. (1<sup>st</sup> Ed., Sutrasthana. chap 36. verse 5. p159). Varanasi: Chaukhambha Sanskrit Sansthan. Reprint; 2011.
- Mishra BS. Editor. Bhavprakash Samhita. Mishra prakaran. (11 ed. verse 97. p176). Varanasi: Chaukhambha Sanskrit Bhawan. Reprint; 2010.
- 5. Ranade AV, Acharya RN. Influence of time factor on phytoconstituents in certain Ayurvedic medicinal plants- A comprehensive review. JPSI. 2015;4(5): 235-241.
- Ranade AV, Acharya RN. *Arka* and its pharmaceutical attributes in Indian alchemy (*Rasa shastra*): A comprehensive review. International Journal of Ayurvedic Medicine. 2015;6(4):280-288.
- 7. Acharya JT, Editor. *Charaka Samhita*. Commentary of Chakrapani., *Kalpasthana* 1/10, 653.
- Itenov Kim. Molgaard Per and Nyman Ulf. Diurnal fluctuations of the alkaloid concentration in latex of poppy *Papaver somniferum* is due to day–night fluctuations of the latex water content. Phytochemistry. 1999;52(7):1229-1234.

- Anonymous. The Ayurvedic Pharmacopoeia of India e-book Part 1. New Delhi: Govt. of India: Ministry of Health and Family Welfare, Department of Indian Systems of Medicine and Homoepathy; 2001. Appendix 3.3.
- 10. Ibidem 9. Appendix 3.1.3.
- Mária Zsélyné Ujvári. Lecture delivered on 6/11/2014. Available:<u>electro.chem.elte.hu:</u> 5080/...BSc...08/Viscosity 2014BSc1 eng. pdf
- 12. Khandelwal KR. Practical pharmacognosy techniques and experiments, 20<sup>th</sup> Edition, Pune: Nirali Prakashan. 2010;25.1-25.6.
- Shukla VJ, Bhatt UB. Methods of qualitative testing of some Ayurvedic formulations. Jamnagar: Gujarat Ayurvedic University. 2001;5-12.
- Shah B, Seth A. Textbook of pharmacognosy and phytochemistry. Chap 16. 1<sup>st</sup> edition. New Delhi: Elsevier; 2010.
- Gemperline P. Editor. Practical guide to Chemometrics. 2<sup>nd</sup> Edition. Chap 4. CRC press. Taylor and Francis Group. 2006; 342.
- Ranade AV, Acharya RN. Arka and its botanical equivalents: A critical analysis. Ayurpharm Int J Ayur Alli Sci. 2015;4(3): 60-68.

© 2017 Ranade et al.; This is an Open Access article distributed under the terms of the Creative Commons Attribution License (http://creativecommons.org/licenses/by/4.0), which permits unrestricted use, distribution, and reproduction in any medium, provided the original work is properly cited.

Peer-review history: The peer review history for this paper can be accessed here: http://sciencedomain.org/review-history/19197